

South Cambridgeshire District Council

South Cambridgeshire District Council

Community & Customer Services



SERVICE PLAN

2010/11 to 2012/13



Approved by:

Portfolio Holder (Partnerships)	Corporate Manager
Name: Cllr Ray Manning, Leader	Name: Paul Howes
Signed:	Signed:
Date:	Date:

Portfolio Holder (Communications)	Corporate Manager
Name: Cllr Tim Wotherspoon	Name: Paul Howes
Signed:	Signed:
Date:	Date:

Portfolio Holder (Policy & Performance)	Corporate Manager
Name: Cllr Tom Bygott	Name: Paul Howes
Signed:	Signed:
Date:	Date:

Portfolio Holder (Equality & Diversity)	Corporate Manager
Name: Cllr Mark Howell	Name: Paul Howes
Signed:	Signed:
Date:	Date:

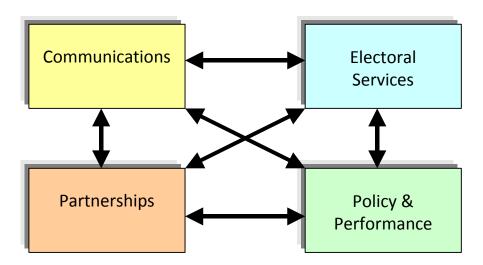
Portfolio Holder (Elections)	Corporate Manager
Name: Cllr Simon Edwards	Name: Paul Howes
Signed:	Signed:
Date:	Date:

1. About our service

The key functions of the Community and Customer Service area are:

- To communicate the Council's vision, priorities, objectives and processes effectively both to staff, through an effective internal communication and consultation process, and externally to partners, agencies and the public.
- To develop and actively contribute to the delivery of the Council's corporate communications strategy by maintaining positive relationships with stakeholders including the media and protecting and improving the reputation of the Council.
- To actively foster and develop positive relationships with local organisations and partners, including the voluntary sector and local business as well as other statutory bodies at county, regional and national levels.
- To ensure that the Council meets all statutory requirements regarding electoral registration and the conduct of elections.
- To support the Council's policy-making and service planning processes ensuring their links with the Corporate Plan and the needs of customers and local communities.
- To support the monitoring and benchmarking of service delivery against national and local indicators and to empower managers across the Council to take action to improve performance where necessary.
- To champion the examination of policy and services from the perspective of customers, Partners and communities across all services.
- To make an active and positive contribution to the Council's process of implementing cultural change and organisational development and help to embed a shared vision and values across the organisation.

Community and Customer Services comprises of four teams - Communications, Electoral Services, Partnerships, and Policy & Performance.



It should be recognised that there are synergies between functions and a number of shared responsibilities that necessitate close working between the teams and with other service areas across the Council.

Communications

The Communications Team is responsible for the following activities:

- Supporting the Council in meeting its statutory duty to inform, consult and engage residents and communities
- Ensuring that Council communications comply with legislation
- Supporting services in their duty to "warn and inform" under the Civil Contingencies Act
- media relations press office, media releases, media briefings / conferences, coordinating broadcast and print interviews, working with reporters / editors, promoting and pursuing positive opportunities
- publications including residents' quarterly South Cambs magazine
- corporate branding reviewing and monitoring use of the corporate brand and guidelines for its use
- promotional work posters, displays, leaflets to support services and corporate initiatives
- internal communication including staff magazine, Corporate Brief and intranet 'Pinks' and 'Hot Topics'
- reputation management including strategic communications planning for management or corporate initiatives such as service changes, budget savings and growth areas

Electoral Services

The Electoral and Support Services Team is responsible for the following activities:

- compilation and maintenance of the electoral register
- management of elections
- promoting democratic engagement

Partnerships

The Partnerships Team is responsible for the following activities:

- Taking the lead role in preparation and delivery of the Sustainable Community Strategy for the South Cambridgeshire Local Strategic Partnership (LSP)
- Supporting the development and implementation of the Cambridgeshire Local Area Agreement (LAA)
- Taking the lead role in the preparation and delivery of the Community Safety Rolling Plan for the CDRP
- Managing projects to enable the delivery of the Sustainable Community Strategy, the LAA and the Community Safety Rolling Plan
- Supporting Parish Councils and the voluntary and community sector to influence Council, LAA and Local Strategic Partnership (LSP) decision-making and promoting an environment for a thriving third sector
- Coordinating the delivery of the Council's Community Engagement Strategy, including neighbourhood panels, parish planning, parish charter and information events

Policy & Performance

The Policy and Performance Team is responsible for the following activities:

- Promoting equality and diversity and ensuring that the Council complies with all related statutory requirements
- Supporting the Scrutiny and Overview function and ensuring that it meets relevant statutory requirements such as annual Crime and Disorder scrutiny
- Publishing performance information for National Indicators to statutory timescales
- Supporting the development of corporate priorities and policies
- Developing and supporting corporate consultation
- Providing a central hub for community intelligence, comprising consultation, value for money, benchmarking and demographic information.
- Co-ordinating the Council's response to, and helping the Council to perform as well as possible in relation to, audit and inspection regimes
- Promoting and supporting performance improvement throughout the organisation
- Supporting the Service First Steering Group to improve customer service and leading the project to achieve Customer Service Excellence accreditation by March 2011
- Managing the Council reception service at Cambourne
- Managing customer service processes such as complaints, comments and compliments management.
- Monitoring Council performance against key customer service indicators.
- The monitoring & review of the Council's contract, financial payments and performance of the Contact Centre.



2. The Context for Our Plan

a) External Drivers

The following external drivers will influence the service

Political	Economic
 Role of Members in the LAA and partnerships Involvement of Members in the improvement agenda, including values and scrutiny Local and general elections Potential impact of change of government on inspection regime Recognition of the role of the Communications team in reputation management Expectation of partners in joint communication projects Political appetite for shared services between authorities and other public sector providers 	 Council budgets and financial position Recession resulting in more demand on voluntary advice and support organisations potential increase in crime levels potential loss of advertising revenue for South Cambs magazine
 Social Demographic changes Housing costs and availability Transport issues Growth areas e.g. social housing, age, cultures, religion – differing communication needs and implications for equality, diversity and community cohesion 'Them' and 'Us' danger – need to manage communications with new and existing communities Increasing customer expectations 	 Technological Further developing performance management ICT and sharing data with partners Potential for new technology to open communication channels, especially for new home areas Need for provision of basics such as broadband across the district, including new communities. Increasing impact of 'social' networking sites
 Legislation CAA regime with its emphasis on performance improvement Further legislation aimed at strengthening local democracy Increased scrutiny powers and duties through Local Government and Public Involvement in Health Act 2008 and Police & Justice Act 2007 Single Equality Bill's new duty to reduce socio-economic inequality Individual Registration from July 2010 	 Environmental Rural areas with differing communication needs Increasing necessity to look at environmentally-friendly, yet effective methods of communication

b) Key Partners

- Members of Cambridgeshire Together
- Members of South Cambridgeshire Local Strategic Partnership and its theme groups, such as the Crime and Disorder Reduction Partnership

- Cambridgeshire consultation partnership
- Cambridgeshire Direct
- Cambridgeshire scrutiny network
- Contact Centre
- East of England scrutiny network
- Equalities Consultative Forum
- IDeA and Improvement East
- Local and industry media
- Parish councils
- Performance management partnership with the County Council and other district councils using CorVu
- Stonewall (The UK's leading charity campaigning to promote lesbian, gay and bisexual equality in the workplace and wider community)
- Voluntary and community sector organisations funded by the Council

c) Strengths and Weaknesses

Strengths	Weaknesses				
 Professionalism, skills and experience Multi-disciplinary teams Enthusiasm and commitment Externally funded posts based at SCDC provide links and resource gain Working directly with communities to find out their needs Excellent officer relations with partners from all sectors Award-winning magazine recognised and valued by staff, councillors, partners and residents Strengthening relationship with Parish Councils 	 The service is stretched over a range of complex corporate projects with limited resources: for example Customer Service Excellence (CSE) accreditation communications projects beyond South Cambs magazine Management changes with long spells of management vacancies Lack of technical systems expertise to enable better use, support and development of Resourcelink Insufficient research expertise Small teams reliant on individuals' knowledge and skills 				
Opportunities	Threats				
 The new Corvu system Equalities agenda/EqIAs allow more evidence based decision making More working in partnership to increase outcomes Build on excellent place survey results for civic participation, volunteering and perceptions of ASB LSP merger with Cambridge City Scope for greater co-operation and joint work between our teams New Corporate Manager will improve capacity Work with graphics and website officers to achieve consistency of communication Growing use / importance of social media (blogs etc) Increased importance of communications recognised by Place Survey and performance indicators Need to promote the Council's achievements and value for money Need to develop political support for the role of scrutiny Establish the Policy and Performance Team as the central hub for community intelligence, consultation, benchmarking and other demographic information. Respond proactively to current and future inspections to raise the Council's score whilst improving service outcomes. 	 New National Indicator set and performance management framework Funding coming to an end – Equalities secondment Lack of understanding of impact of growth areas Lack of buy-in to strategic communications Increased social media v traditional channels Greater scrutiny responsibilities not matched by greater resources No additional funding to meet additional legislative changes relating to electoral services and scrutiny Lack of capacity and corporate buy-in elsewhere in organisation to support key corporate projects e.g. Customer Service Excellence. Cuts to grant schemes such as Mobile Wardens Scheme from 2011/12 resulting in greater need for public agencies to intervene in the future. 				

3. Council Objectives

The Council set Aims, Approaches and Actions for 2010/11, which helps us to achieve the South Cambridgeshire Sustainable Community Strategy, the Council's vision and the county-wide Local Area Agreement (LAA).

Community and Customer Services plays a crucial role in the centre of the organisation, helping all services work towards achieving the Council's strategic aims.

Five aims have been set for 2010/11, namely;

Aim A - We Are Committed To Being A Listening Council, Providing First Class Services Accessible To All

Aim B - We Are Committed to Ensuring that South Cambridgeshire Continues to be a Safe And Healthy Place for You and Your Family

Aim C - We are Committed to Making South Cambridgeshire a Place in which Residents can Feel Proud to Live

Aim D - We are Committed to Assisting Provision of Local Jobs for You and Your Family

Aim E - We are Committed to Providing a Voice for Rural Life

The communications, elections, policy and performance and partnerships teams support the delivery of all five Aims.

DRAFT COUNCIL ACTIONS FOR 2010/11

Community and Customer Services provides corporate support for the delivery of all of the 12 Council Actions agreed in draft form by the Cabinet on 10 September 2009.

We have direct or shared responsibility for carrying out specific actions ourselves related to five of them:

We will achieve Customer Service Excellence accreditation by 31 March 2011 – project-managing Council-wide work towards implementing this action. We will increase the number of teenagers taking part in positive activities by 500 in 2010/11 We will achieve 10% reductions in the emission of CO₂ from the Council's

operations and publicise the outcome in order to set an example to other organisations

We will work with parish councils to complete at least 6 local projects (or other quantified targets to be developed) supported by LPSA funding to contribute to the county target for the reduction of CO_2 emissions

We will implement key actions (yet to be determined) from the Community Transport Plan

VALUES

The Council has also adopted a set of Values, which will be embedded in the service in 2010/11 through behaviours agreed across the Council:

- Customer service;
- Mutual Respect;
- Trust;
- Commitment to Improving Services

The Policy and Performance team led on ongoing work to embed these Values within the organisation, co-ordinating the work of Council-wide steering group during 2009-2010.



4. Service Objectives

Service objectives have been developed to take account of the Council's aims, approaches and actions, which assist the Council in delivering the Cambridgeshire Local Area Agreement and the South Cambridgeshire Sustainable Community Strategy.

- 1. To work towards the following communications objectives that
 - the council is held in high repute by all stakeholders for its services and the leadership it gives to all South Cambridgeshire communities
 - members and staff feel well informed and act as advocates for the council with all stakeholder groups
 - the council is valued by residents and all stakeholders for the quality of the services it delivers and its successes in championing the needs of South Cambridgeshire at the local, regional and national level.
- 2. To support the democratic process by striving to make voting and voter registration easier, secure and more accessible to all, using the most up to date methods.
- 3. To build strong and sustainable communities through the continuing development and delivery of activities, resources and support to strengthen the skills and confidence of people and community groups to enable them to take effective action and leading roles:
 - Support partnership action aimed at creating sustainable communities, through ensuring robust governance, council engagement and appropriate leadership
 - Co-ordinate the delivery of the district council's Community Engagement Strategy
 - Empower and engage the third sector
 - Empower and engage Parish Councils
- 4. To work with local people and partners to co-produce strong, safe and sustainable communities
 - Promote and support effective partnership action through ensuring robust governance, council engagement and appropriate leadership
 - Promote and support effective community engagement, providing opportunities for individuals and organisations to influence decisionmaking
 - Support, engage and empower the third sector
 - Support, engage and empower parish councils
 - Work together with partners to tackle anti-social behaviour and the impact it has on local communities
 - Work together with partners to reduce crime and the fear of crime
- 5. To promote equality and diversity, targeting resources to those in greatest need.
- 6. To work with the Service First Group to promote a culture and commitment to excellent customer service across the Council, with the whole Council achieving the national Customer Service Excellence award by 31 March 2011.

- 7. To provide a reception service which is an outstanding first point of contact at which customers can easily access services and information.
- 8. To keep under review the Council's contract with the Contact Centre and the resulting level of service provided, resolving issues with the Contact Centre management or through other agreed mechanisms, as appropriate.
- 9. To support the development and achievement of the Council's strategic objectives through policy planning, community intelligence, corporate consultation, Councillor scrutiny and performance improvement.



5. Our Customers

We have a range of customers including;

- Internal customers
 - staff and Members who receive support regarding communications; partnership advice; customer service (for example through Reception and the complaints system); performance management (CorVu); policy advice, service planning; equality and diversity; and scrutiny.
- External customers -
 - Residents of the district, as service users, Council Tax-payers and electors
 - o members of the local community,
 - o partner organisations,
 - o grant recipients,
 - o parish councils,
 - o businesses,
 - o the voluntary sector and community groups,
 - o visitors to reception,

and including;

• Internal audit, external audit, Audit Commission and other inspection bodies.

What do customers think of our services?

The completion of the Place Survey is managed by Community & Customer Services and gives an important insight into satisfaction within the district area. The survey is carried out every two years, with the last survey taking place the 2008-09 financial year.

The vast majority of residents (90%) were satisfied with their local area as a place to live (NI5) with a third (35%) stating they were very satisfied. Just 3% said they were dissatisfied. This is a 6% increase in satisfaction compared with 2006/07 BVPI results (84%)

South Cambridgeshire scored exceptionally highly for most National Indicators, performing amongst the top 50 district councils nationally (1st quartile) for twelve out of the eighteen National Indicators. More notably, South Cambridgeshire District Council occupies a position amongst the top 10 highest performing district councils on 5 indicators as described below (N.B. All comparisons are made among other district councils and not all local authorities).

South Cambridgeshire occupies the 1st position out of all 201 district councils, nationally, for NI41 - People being drunk/rowdy being perceived as a problem (9%). Furthermore, the percentage of people who consider drunk and rowdy behaviour to be a problem in their area has dropped by 3% from the 2006/07 BVPI survey (12%).

South Cambridgeshire also occupies the 3rd position out of all 201 district councils for NI42 (perception of using/dealing drugs being a problem), nationally, and 2nd

place amongst its 13 CDRP (Crime and Disorder Reduction Partnership) statistical neighbours, scoring exceptionally well. Most importantly, the percentage of people who consider people dealing or using drugs to be a problem in their area has decreased significantly by 12% from the 2006/07 BVPI survey (25%).

Findings for the remaining 3 NIs where South Cambridgeshire occupies one of the top 10 positions include:

Overall, very few people thought anti-social behaviour to be a problem in South Cambridgeshire, putting the District Council in the 5th highest position among other district councils (7.5%).

An exceptionally high percentage of one in five (20%) South Cambridgeshire residents have been involved in Civic Participation in the last 12 months, placing the District in the 7th position nationally.

Finally, a third of all residents (33%) have participated in regular volunteering in the past 12 months, placing South Cambridgeshire in the 8th position nationally.

The general picture that forms from this analysis is that South Cambridgeshire is performing exceptionally well in regards to tackling crime and anti-social behaviour, although this is not reflected in residents' perceptions of the work public providers are doing, with South Cambridgeshire occupying the 100th position nationally among district councils in regards to NI21 - the percentage of people who agree the police and other local services are successfully dealing with local concerns about anti-social behaviour and crime issues. This gap between perceptions of incidents of crime and anti-social behaviour, and perceptions of the public service providers' role in tackling crime and anti-social behaviour, is an issue for further research.

Fewer than one in two residents (44%) were satisfied with the way South Cambridgeshire District Council runs things. This is lower than the average satisfaction for all district councils in Cambridgeshire at 48% and the national average (all authorities) of 46%. In 2006/07 BVPI 57% of residents were satisfied with the way the Council runs things, signifying a 13% decrease in satisfaction. This is a significant drop, even in the light of satisfaction decreasing nationally, albeit to a lesser degree of 7% (from 53% in the 2006/07 BVPI survey to 46% in 2009).

A third of all residents (33%) agreed that South Cambridgeshire District Council provides value for money while 28% disagreed. This is lower than the County average of 36% but on par with the national average of 33% (all authorities). This is a major decrease of 16%, compared with 2006/07 BVPI results when 49% of residents thought the Council provides value for money. National trends show a similar drop in value for money across all authorities, although to a lesser degree of 12% (from 45% in the 2006/07 BVPI survey to 33% in 2009).

Both of these areas will be addressed in the Community & Customer Services improvement plan (Appendix B).

In terms of communication, 46% of residents feel well informed about the Council, more than all other residents in the county (2008 Place Survey). The readership survey of Spring 2009 shows a high satisfaction rate with *South Cambs magazine*. Around three quarters found the magazine easy to read, well designed and informative.

Internal communications are improving - two thirds of staff feel well informed and 78% have regular team meetings. 97% of managers have attended corporate brief and 100% agree that they get the information they need to brief their team. 90%

prefer the new style of delivery. Any issues arising from the 2009 staff survey will be built into the refreshed communication strategy and action plan.

As part of the internet registration process, electors have provided feedback on the registration service. All the feedback has been positive and demonstrates the growing demand of the electorate to use electronic methods of communicating with the Council.

The Policy and Performance Team asked for feedback from internal customers on its roles and responsibilities and this led to a restructuring of the team, and a refocusing of priorities being implemented from Autumn 2009.

The Scrutiny and Overview Committee conducted an annual survey, which showed Cabinet's and officers' growing confidence in its abilities. Feedback following the Orchard Park review was very positive. One minor reservation was expressed regarding the task and finish group's need for less formality; this will inform our approach at future reviews.

The Scrutiny and Overview Committee also provides a feedback form for people who attend their meetings. Last year these showed that people always felt welcome, that they could generally understand what is going on and they felt that the committee worked efficiently and effectively. Some would have liked more time for residents' questions.

Regular externally run surveys indicate good levels of satisfaction among visitors to the Cambourne office, with the majority rating our reception service as excellent and no visitors rating it as poor.



6. Are we meeting the needs of all our community?

South Cambridgeshire is predominantly rural in nature, with 101 villages, no urban centres and an area of approximately 90,000 hectares. The population is approximately 140,000 and population density is low at 1.6 persons per hectare.

There is little deprivation in South Cambridgeshire with the area ranked 5th least deprived in England using the Indices of Multiple Deprivation.

The population of South Cambridgeshire is predominantly white British (89.5%). The largest individual ethnic minority population in the district is the fluctuating Traveller population, estimated at 1,330 people (1 per cent of the population of the district) in the sub-regional Travellers Need Assessment survey published in 2006.

The Council's offices are located in Cambourne, which is towards the geographical centre of the District, and are fully accessible to persons with a disability. Cambourne is easily accessible by road and is well served by public transport by bus from Cambridge. However, unless residents live on the Cambridge – Cambourne – St Neots bus route they will need to take two bus journeys to reach the offices. There is little call for residents to visit the village of Cambourne other than to attend to business with the Council and consequently most residents prefer to transact their business by telephone. The Contact Centre is open for calls 72 hours per week from 8am to 8pm Monday to Saturday providing a high level of accessibility. Callers may use type-talk, language line or text-phone to contact the Centre.

The Policy and Performance team is supporting all services within the Council to understand customers' changing needs and is providing a corporate project lead to achieve Customer Service Excellence accreditation by March 2011. Customers' equalities data is starting to be effectively mapped in some service areas and this is being further developed alongside the Equality Impact Assessment (EqIA) process. These assessments identify and analyse the positive and negative equality impacts of the Council's key policies and functions.

We have supported managers in completing a total of 46 High and Medium risk Equality Impact Assessments (EqIAs) by 31 March 2010. In 2010/11 we will focus on Low risk EqIAs and help managers to improve monitoring of customers' equalities data. We have strengthened the reporting process to ensure that all reports to Cabinet or Council now include an EqIA.

A key message is that the percentage of residents aged 65 or above is forecast to rise from 14.8% in 2001 to 23.5% by 2021. Conversely, the percentage of under 20-year olds is forecast to decrease from 25% in 2001 to 22.6% by 2021. The Gypsy and Traveller population is also growing and the District is reported to have one of the highest populations of migrant workers in the country.

In 2009 we enrolled the Council as a Stonewall Diversity Champion, demonstrating the Council's commitment to promoting lesbian, gay and bisexual equality in the workplace. We will support national and international equality and diversity events during 2010/11, within the resources available.

From April 2011 we will look at developing a Single Equality Scheme to cover age, disability, gender, race, religion/faith and sexual orientation - and consider a 7th strand of equalities, called 'rurality.'

We have revised the voluntary sector grants process to benefit more residents.

7. Our Performance and Plans to Improve

Achievements in 2009/10

The revised corporate brief style was well received by staff and is helping to strengthen relationships between EMT and their managers.

Communication of the Gypsy and Traveller Development Plan Document was very successful with well-attended exhibitions, balanced and informed media coverage and informed representations. This has led to South Cambridgeshire being haled as a leader in this field.

Positive engagement with local media and news agencies continues, with improving relationships on all side. This has been supported by informal feedback.

All Electoral Commission performance standards were met or exceeded.

With funding from central government a flyer was included with 2009 canvass form to encourage households to respond. South Cambridgeshire had the highest turnout in the county for the combined local and European elections in June 2009. The elections were conducted smoothly; the count was completed and results announced well within target times.

We were able to disband the Improvement Board created following the Corporate Governance Inspection of 2008. The assessment was that the Council has some way to go but there has been significant improvement in our governance arrangements.

In June 2009 we achieved Level 2 of the Local Government Equalities Standard. An IDeA review showed that we were in fact well on the way to the 'Achieving' level of the Equalities Framework, which we aim to reach by June 2010. As a member of Stonewall we will have access to a national benchmarking framework on equalities.

We won a national award from the Centre for Public Scrutiny for the best use of scrutiny resources. We had completed a wide ranging review of Orchard Park, supported by one full-time scrutiny support officer, which equates to the average level of support amongst district councils.

The new Performance Management system (CorVu) was successfully launched on the Council's intranet (In-Site), providing easy access to all staff and Members to timely, clear and accurate performance information.

A system to capture and analyse NI14 data has been successfully implemented throughout the authority.

Performance against complaints performance indicators has improved from 2008-09 with the overwhelming majority of complaints responded to within publicised timescales.

The authority has reduced its average Local Government Ombudsman response time from 37.5 days to an estimate of 28 days.

The Contact Centre Training and Development Strategy has been implemented throughout all areas serviced by the Contact Centre. As a result the Contact Centre have a fully trained team of staff and have consistently met the service level agreement.

Where we plan to improve

With the appointment of a new full-time corporate manager, Community and Customer Services will aim to provide a more coherently understood and bettercoordinated service for internal and external customers.

The intention is to provide a clear focus for all services falling under Community & Customer Services and re-establish their position within the authority as a whole. The vision is for Community & Customer Services to become a central 'hub' for data and information within the authority in areas such as community intelligence, consultations, service planning and project management. This vision is supported by the improvement plan attached as Appendix B, which sets out a comprehensive, ambitious and far reaching set of actions for 2010/11. These will be monitored on a regular basis to ensure the improvements are being delivered and outcomes are evidenced throughout the authority.

Improvements in all aspects of customer service are expected as a result of working towards the Customer Service Excellence Standard, specifically regarding customer insight and consultation. To enable the Council to put the customer at the heart of its service delivery, Service First Steering Group will be seeking to improve consultation and data collection across the Council, with the Policy and Performance Team, as outlined above, aspiring to establish itself as the central point for consultation responses to be used as a corporate resource.

We are seeking the 'Achieving' level of the Equalities Standard, an award which will confirm how far the Council has come in a relatively short period of time towards achieving positive outcomes for staff and customers in terms of equal opportunity and tackling all forms of discrimination.

We will work to improve public perception about the value for money provided by SCDC. In the 2008 Place Survey, only 33% of residents agreed that SCDC provides value for money - on a par with the national average but 3% lower than the Cambridgeshire average. A sizeable 39% neither agreed nor disagreed which suggests low awareness of the value for money they are receiving, given that SCDC has the 12th lowest council tax of all district councils.

We also plan to set up a staff forum if resources allow.

Recruitment of a new, more senior electoral services assistant will enable us to provide more consistent service delivery. Implementation of the new legislation regarding individual registration will enable the electorate to have more faith in the integrity of the electoral system.

We will continue to build relationships with parish councils and work with them to deliver on their community-led plans.

We will support the Crime and Disorder Reduction Partnership to clearly identify its priorities, make even better use of its resources and publicise the effectiveness of the partnership working that is occurring across the district.

The appointment of a new policy and performance manager and senior policy officer will increase capacity to provide a 'horizon-scanning' policy service and to assume responsibility for establishing a consistent approach to project management across the Council.

Following a restructure of the policy and performance team, its members will aim to provide a tailored and more effective link with individual service areas.

8. Our Financial Resources

To be added into final service plan in March with info supplied by Finance.

9. Value for Money

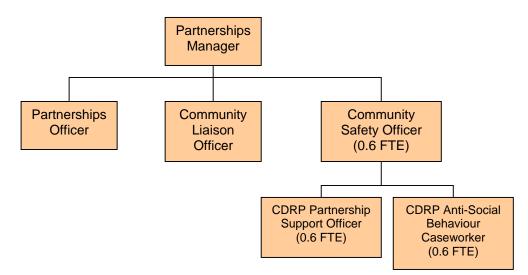
The Communications, Electoral Services, Partnerships, and Policy & Performance teams are all small, lean teams. Value for money comparison with other councils is difficult because all have different structures and ways of providing these services. However, there are some benchmarking figures.

The Centre for Public Scrutiny's 2008 annual survey shows that in district councils the average number of scrutiny officers was 1.4. SCDC has 1. The average scrutiny budget for district councils in 2008 was £3,735 (down £1,588 on 2007). The figure at SCDC is £5,000 but this also covers venue hire and scrutiny training.

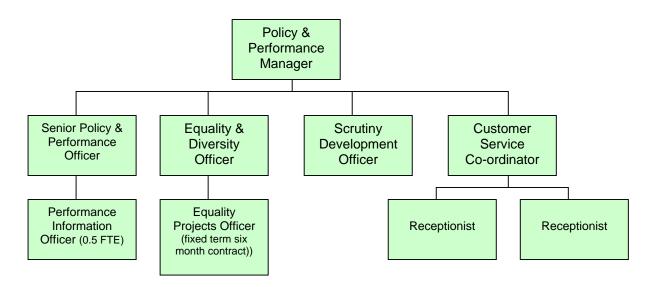
Communications staffing costs at SCDC are £92,000. Across the local authority benchmarking group, the median for staffing costs is £147,000. Communications spend per resident is £1.51. Across the benchmarking group, the median is £2.36.

10. Workforce Overview 2010/11

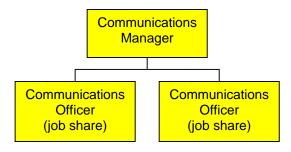
Partnerships Team – 4.8 FTE



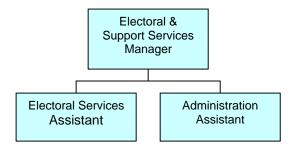
Policy and Performance Team – 8.5 FTE



Communications Team – 2 FTE



Electoral and Support Services Team – 3 FTE



Both the Partnerships and Policy and Performance teams are of a multi-disciplinary nature and address issues where there is a great deal of ongoing change. Staff development and keeping up with current issues will continue to be an important workforce consideration.

Another major issue for these teams is that there is very little cover when posts are vacant through turnover or sickness. This was particularly evident last year with vacancies in the Equality and Diversity Officer and Anti-Social Behaviour Caseworker posts. The problem should be partly addressed, however, through the development of generic policy skills by members of the Policy and Performance Team (see below)

Capacity within the Policy and Performance team grew in response to issues raised in the Corporate Governance Inspection (CGI) of 2007. Nevertheless, there were still under resourced areas such as policy development, research and benchmarking. Following a review of the team structure in June 2009, it was agreed to create a new Senior Policy & Performance Officer position to fill these gaps. This was funded by creating a 0.5FTE performance information officer post in place of the FT performance improvement officer post, and not filling the vacant Policy and Projects Officer post.

In the restructure of the policy and performance team, its members have expanded the generic element of their roles so that each provides a link with an individual service area. This will necessitate some training and increased communication within the team.

The Communications team lost a fixed term post in March 2009, which has reduced capacity for corporate and cross-council projects. Changes to the Council's firewall, means that staff will need training to make use of social networking sites for more efficient communication.

The main workforce issue for the Electoral and Support Services team is that the service pressures fall unevenly throughout the year.

11. Risk Overview

Key risks to the successful delivery of our service are set out below. These risks are also set out in the service risk register, which is kept under regular review through the Council's normal risk management procedures.

- Failure to deliver community safety targets leading to dissatisfaction by partners and residents and poor CAA score in Cambridgeshire resulting in poor reputation
- Failure to meet duty of community engagement leading to disengaged communities and poor CAA score resulting in frustration by partner agencies and loss of reputation
- LSP not being fit for purpose judged by Audit Commission assessment leading to poor reputation and further assessment resulting in additional workload
- d) Lack of progress in equalities leading to compliance risks and non achievement of Council objectives
- e) Delayed progress in the implementation of Corvu leading to possible delays in achieving the Council's performance management objectives, resulting in Corvu becoming discredited in the eyes of users and serious gaps in performance management which will hinder effective performance improvement now and in the future.
- f) Lack of progress on the embedding of Council values, leading to the values being ignored, resulting in the organisation not achieving the cultural changes needed to move forward.
- g) Poor perception of local services/ Council, leading to low NI scores on satisfaction ratings, resulting in lowered CAA performance and poor reputation.
- h) Limited capacity within small teams to deliver on increasing range of projects and responsibilities (Communications Strategy, Equalities, Values, Growth) leading to ill-informed residents and partners resulting in poor reputation and lowered performance
- i) Poor perception of organisation internally leading to staff dissatisfaction, lower external perception of council, resulting in poor reputation
- j) Limited capacity within a small Communications team leading to issues in delivering in sustained emergencies or major incidents, leading to inefficient response to emergencies, resulting in poor reputation, failure to meet terms of the Civil Contingencies Act
- k) Snap general election leading to election team being unable to cope due to lack of staff and very tight timetables, resulting in one or more election petitions
- Illness of Electoral Services Manager before election would mean employing a consultant (they would be able to administer the election, but would struggle with local arrangements) resulting in the Returning Officer having to take control; potentially an election petition could be lodged if there was any question regarding the conduct of the poll
- Maggressive customer leading to assault on reception staff resulting in potential need to employ temporary staff to cover absence if injured staff; visitors' perception or experience of reception capability is reduced; criticism over contingency arrangements
- n) Delay or failure to achieve the Customer Service Excellence Standard due to insufficient budget, corporate capacity or buy in from officers and members
- o) Failure to operate an effective complaints handling system could lead to low levels of customer satisfaction and damage the Council's reputation

p) Failure to maintain an effective working relationship with the Contact Centre resulting in poor performance leading to low levels of customer satisfaction and value for money.



South Cambridgeshire District Council

South Cambridgeshire District Council

Community & Customer Services



SERVICE PLAN Appendix A - Operational Plan 2010/11 to 2012/13



OPERATIONAL PLAN 2010-2013: Policy and Performance Team

Relevant Council Aim/s:

(A) We are committed to being a listening council, providing first class services to all.

Relevant Council Approach/es:

A1 Listening to and engaging with our local community;

A2 Working with voluntary organisations, Parish Councils and Cambridgeshire County Council to improve services through partnership

A3 Making South Cambridgeshire District Council more open and accessible;

A4 Achieving improved customer satisfaction with our services

A5 Ensuring the Council demonstrates value for money in the way it works.

Service Objectives:

(1) Support the development, achievement and review of the Council's strategic objectives through policy planning, corporate consultation, scrutiny, performance management and improvement, establishing the Policy and Performance Team as the central information hub for the authority.

(2) Promote equality and diversity, targeting resources to those in greatest need

(3) Improve customer services to achieve excellence in all aspects of SCDC's relationships with its customers

Aim/ & Approach	Service Objective	Supporting Objective	Performance Indicator or SMART Milestone	PI target	or deadline (n action	nonth) for	Lead Officer
Approach	Objective			2010-11	2011-12	2012-13	Onicei
All	All	Effective corporate arrangements for the development and implementation of Corporate Aims and values (<i>link to Improvement Plan</i> sections 1.3 and 1.6)	PP4 - % of service plans in place by April each year	100%	100%	100%	Richard May
A5	All	Effective performance management framework in place delivering improved services to the public (Link to Improvement Plan section 1.2)	NEW PI - Score for performance management element of CAA	2 out of 4 (09-10 assessment)	3 out of 4 (10-11 assessment)	3 out of 4 (11-12 assessment)	Paul Howes

A1 – A5	(1)	Effective performance management framework in place delivering improved services to the public (Link to Improvement Plan section 1.2)	SX028a - % of Council PIs that are improving (NIs & local)	65	70	75	Ian Salter / Paul Knight
A2	(1)	Effective performance management framework in place delivering improved services to the public (Link to Improvement Plan section 1.2)	NEW PI - % of SCDC LAA PI targets achieved	80	85	90	Paul Howes
A3	(1)	Enable the Council's scrutiny committee to make a positive contribution to the decision- making process and performance improvement (see also Improvement Plan section 1.7)	PP6 - Number of Member participations at scrutiny training and development (target based on 12 Committee members each attending 3 training and development events)	36	36	36	Jackie Sayers
A3	(1)	Enable the Council's scrutiny committee to make a positive contribution to the decision- making process and performance improvement (see also Improvement Plan section 1.7)	SX052 - % of Scrutiny recommendations accepted by Cabinet.	90	90	90	Jackie Sayers
A3	(1)	Enable the Council's scrutiny committee to make a positive contribution to the decision- making process and performance improvement (see also Improvement Plan section 1.7)	PP7 - Number of Elected Members involved in scrutiny	25	25	25	Jackie Sayers

A3	(1)	Enable the Council's scrutiny committee to make a positive contribution to the decision- making process and performance improvement (see also Improvement Plan section 1.7)	SX053 - Number of public participations in the work of the Scrutiny Committee and Task & Finish Groups	45	50	55	Jackie Sayers
A4	(3)	Support the Service First Team to improve customer service standards throughout the Council (see also Improvement Plan Section 1.6)	SX006 - % customers satisfied with service received at Cambourne reception	90	90	90	CSC
A4	(3)	Support the Service First Team to improve customer service standards throughout the Council (see also Improvement Plan Section 1.6)	SX046 - % customers satisfied with welcome received at Cambourne reception	90	90	90	CSC
A4	(3)	Support the Service First Team to improve customer service standards throughout the Council (see also Improvement Plan Section 1.6)	SX047 - % of customers offered a private room when requested	90	90	90	CSC
A4	(3)	Support the Service First Team to improve customer service standards throughout the Council (see also Improvement Plan Section 1.6)	SX048 - % of customers seen within 10 minutes of their appointment at Cambourne Reception	90	90	90	CSC
A4/5	(3)	Minimising avoidable contact by customers to embed a 'tell us once' culture of customer service (see also Improvement Plan section 1.6)	NI014 – The % of customer contact which is of low or no value to the customer	25	22	20	CSC
A4/5	(3)	Minimising avoidable contact by customers to embed a 'tell us once' culture of customer service (see also Improvement Plan section 1.6)	NI014a – % Unnecessary clarification category	20	20	20	CSC

A4/5	(3)	Minimising avoidable contact by customers to embed a 'tell us once' culture of customer service (see also Improvement Plan section 1.6)	NI014b – % Poor signposting, or poor call transfer category	20	20	20	CSC
A4/5	(3)	Minimising avoidable contact by customers to embed a 'tell us once' culture of customer service (see also Improvement Plan section 1.6)	NI014c – % Repeat notification category	20	20	20	CSC
A4/5	(3)	Minimising avoidable contact by customers to embed a 'tell us once' culture of customer service (see also Improvement Plan section 1.6)	NI014d – % Progress-chasing category	20	20	20	CSC
A4/5	(3)	Minimising avoidable contact by customers to embed a 'tell us once' culture of customer service (see also Improvement Plan section 1.6)	NI014e – Repeat contact category	20	20	20	CSC
A4	(2)	The work of the Equalities and Diversity officer results in positive outcomes for the community	NI001 - % who believe that people from different backgrounds get on well together (Biennial Place Survey measurement)	80	N/a	85	Paul Williams
A4	(2)	The work of the Equalities and Diversity officer results in positive outcomes for the community	NI140 - % perceiving fair treatment by the Council in delivering services (Biennial Place Survey measurement)	80	N/a	85	Paul Williams
A4	(3)	Support the Service First Team to improve customer service standards throughout the Council (see also Improvement Plan Section 1.6)	SF701 – % of Contact Centre calls handled at first contact (Service Level Agreement)	80	80	80	CSC

A4	(3)	Support the Service First Team to improve customer service standards throughout the Council (see also Improvement Plan Section 1.6)	SF703 - % Customer satisfaction with Contact Centre Service	92	92	92	CSC
A4	(3)	Support the Service First Team to improve customer service standards throughout the Council (see also Improvement Plan Section 1.6)	SF731 - % of Contact Centre calls abandoned (Service Level Agreement)	<5	<5	<5	CSC
A4	(3)	Support the Service First Team to improve customer service standards throughout the Council (see also Improvement Plan Section 1.6)	SF746 – Average wait time (seconds) (Service Level Agreement)	<30	<30	<30	CSC
A4	(3)	Support the Service First Team to improve customer service standards throughout the Council (see also Improvement Plan Section 1.6)	SF747 - % of Contact Centre calls answered within 20 seconds (Service Level Agreement)	80	80	80	CSC
A4	(3)	Support the Service First Team to improve customer service standards throughout the Council (see also Improvement Plan Section 1.6)	SF750 - % of Contact Centre Switchboard Calls answered within 10 seconds (Service Level Agreement)	80	80	80	CSC
A4	(3)	Support the Service First Team to improve customer service standards throughout the Council (see also Improvement Plan Section 1.6)	SX018 - % satisfaction with complaints handling	40	40	40	CSC
A4	(3)	Support the Service First Team to improve customer service standards throughout the Council (see also Improvement Plan Section 1.6)	SX049 - % of complaints acknowledged within 3 working days	95	95	95	CSC

A4	(3)	Support the Service First Team to improve customer service standards throughout the Council (see also Improvement Plan Section 1.6)	SX050 - % of Stage 1 and 2 complaints responded to within deadline	85	85	85	CSC
A4	(3)	Support the Service First Team to improve customer service standards throughout the Council (see also Improvement Plan Section 1.6)	SX051 – Average number of days taken to respond to complaints to the Local Government Ombudsman	28	28	28	CSC
A4	(3)	Support the Service First Team to improve customer service standards throughout the Council (see also Improvement Plan Section 1.6)	NEW PI - % of completed staff Learning from Complaints forms	100	100	100	CSC
A4	(3)	Support the Service First Team to improve customer service standards throughout the Council (see also Improvement Plan Section 1.6)	NEW PI – Average time waiting to be seen by a receptionist (minutes)	2	2	2	CSC
A4	(3)	Support the Service First Team to improve customer service standards throughout the Council (see also Improvement Plan Section 1.6)	NEW PI – Average time waiting to be seen by a service representative where the customer has not made a prior appointment (minutes)	15	15	15	CSC
A4	(3)	Support the Service First Team to improve customer service standards throughout the Council (see also Improvement Plan Section 1.6)	NEW PI - % of customers satisfied with the service provided by the service representative	80	80	80	CSC

OPERATIONAL PLAN: Community and Customer Services (Partnerships)

Relevant Council Aim/s:

A. We are committed to being a listening council, providing first class services accessible to all

B. We are committed to ensuring that South Cambridgeshire continues to be a safe and healthy place for you and your family

E. We are committed to providing a voice for rural life

Relevant Council Approach/es:

A (i) listening to and engaging with our local community

A (ii) working with voluntary organisations, Parish Councils and Cambridgeshire County Council to improve services through partnership

A (iii) making South Cambridgeshire District Council more open and accessible

B (i) working closely through our Crime and Disorder Reduction Partnership to reduce crime and the fear of crime

B (ii) working with partners to combat Anti Social Behaviour

E (ii) working more closely with Parish Councils and local Groups

E (v) playing our part in improving rural services including transport links

Service Objective: To work with local people and partners to co-produce strong, safe and sustainable communities

Supporting Objective	Performance Indicator or SMART	PI target	PI target or deadline (month) for action		
	Milestone	2010/11	2011/12	2012/13	
Promote and support effective partnership action through ensuring robust governance, council engagement and appropriate leadership	For the council's significant partnerships, reduce the % of risk management 'likelihood scores' that are 2 or less (01/04/08 = 5.28%)	2%	0%	0%	Partnerships Manager
Promote and support effective community engagement, providing opportunities for individuals and organisations to influence decision- making	NI 004 (LAA) - % of people who feel they can influence decisions in their locality (2008 Place Survey = SC 33.6%)	34% - investigate proxy indicators	No Place Survey in 11/12	35%	Partnerships Manager
Support, engage and empower the third sector	NI 007 (LAA) - Environment for a thriving third sector (2008 Survey = countywide 15.3%)	19.2% - investigate proxy indicators	LAA targets only set until 10/11	LAA targets only set until 10/11	Partnerships Officer
	% 1-year agreement funding paid out by end Q1	100%	100%	100%	Partnerships Officer

	% 1 st instalment (or total if under £15,000) 3-year agreement funding paid out by end Q1, subject to monitoring information received	100%	100%	100%	Partnerships Officer
	% 2 nd instalment (where applicable) 3-year agreement funding paid out by end Q3, subject to monitoring information received	100%	100%	100%	Partnerships Officer
	% Service Level Agreement funded organisations visited by December	100%	100%	100%	Partnerships Officer
	Number of Compact non- compliance complaints received	0	0	0	Partnerships Officer
Support, engage and empower parish councils	Average number of Parish Councils attending bi-annual meeting with Cabinet	34	34	34	Community Liaison Support Assistant
	Increase total number of parishes having completed a parish plan (Sept 2009/10 = 26 accumulative)	29	32	35	Community Liaison Support Assistant
	% Parish Councils attending at least 1 neighbourhood panel meeting per annum	95%	95%	95%	Community Liaison Support Assistant
Work together with partners to tackle anti-social behaviour and the impact it has on local communities	NI 017 (LAA) – Perceptions of anti- social behaviour (2008 Place Survey = SC 7.5%)	7.5% - investigate proxy indicators	No Place Survey in 11/12	7.5%	Community Safety Officer
	NI 021 (LAA) – Dealing with local concerns about anti-social behaviour and crime by the local council and police (2008 Place Survey = SC 26.7%)	28.5% - investigate proxy indicators	No Place Survey in 11/12	30%	Community Safety Officer
	NI 027 – Understanding of local concerns about anti-social behaviour and crime by the local council and police (2008 Place Survey = SC 27.5%)	27.5% - investigate proxy indicators	No Place Survey in 11/12	27.5%	Community Safety Officer

Work together with partners to reduce crime and the fear of crime	NI 016 (LAA) – Serious acquisitive crime rate (March 2009 = SC 2.63)	2.58	2.58	2.58	Community Safety Officer
	NI 032 (LAA) – Repeat incidents of domestic violence (2008/09 = countywide 31%)	28%	LAA targets only set until 10/11	LAA targets only set until 10/11	Community Safety Officer
	% people who feel very or fairly safe when outside in their local area after dark (2008 Place Survey = SC 70%)	70%	N/A	70%	Community Safety Officer

OPERATIONAL PLAN: Community and Customer Services (Electoral Services)

Relevant Council Aim/s: WE ARE COMMITTED TO BEING A LISTENING COUNCIL, PROVIDING FIRST CLASS SERVICES ACCESSIBLE TO ALL and WE ARE COMMITTED TO PROVIDING A VOICE FOR RURAL LIFE

Relevant Council Approach/es: Making South Cambridgeshire District Council more open and accessible, achieving improved customer satisfaction with our services, ensuring that the Council demonstrates value for money in the way it works

Service Objective: To support the democratic process by striving to make voting and voter registration easier, secure and more accessible to all, using the most up to date methods.

Supporting Objective	Performance	PI target	or deadline (month)	for action	Lead	
	Indicator or SMART Milestone	2010/11	2011/12	2012/13	Officer	
Ensure electoral services meet at least the performance standard for all standards imposed on the ERO and RO		Annual response	Annual response	Annual response	Laura Lock	
Successfully run District Council Elections in May 2010		May 2010	-	-	Laura Lock	
Successfully run UK Parliamentary Elections by June 2010		June 2010	-	-	Laura Lock	
Implement new legislation regarding individual registration		January 2011	Annual response	Annual response	Laura Lock	
Publish most accurate register of electors by using all sources available to the ERO		December 2010	December 2011	December 2012	Laura Lock	
Work with council tax to provide registration forms to all home movers		Continuous	Continuous	Continuous	Laura Lock	
Publicise Elections and Electoral Registration annually through South Cambs Magazine		October 2010	October 2011	October 2012	Laura Lock	

OPERATIONAL PLAN: Community and Customer Services (Communications)

Relevant Council Aim/s:

- A. We are committed to being a listening council, providing first class services accessible to all
- B. We are committed to ensuring that South Cambridgeshire continues to be a safe and healthy place for you and your family
- E. We are committed to providing a voice for rural life

Relevant Council Approach/es:

- A (i) listening to and engaging with our local community
- A (iii) making South Cambridgeshire District Council more open and accessible

Service Objectives:

- The council is held in high repute by all stakeholders for its services and the leadership it gives to all South Cambridgeshire communities
- Members and staff feel well informed and act as advocates for the council with all stakeholder groups
- The council is valued by residents and all stakeholders for the quality of the services it delivers and its successes in championing the needs of South Cambridgeshire at the local, regional and national level.

Supporting Objective	Performance Indicator or SMART	PI target or deadline (month) for action			Lead Officer	
	Milestone	2010/11	2011/12	2012/13		
Develop communications styles that are open, inclusive, honest, positive and in Plain Language.	Plain English guidance rolled out across organisation	Explore options for inclusion in induction procedures	1x awareness raising event	1x awareness raising event	Kelly Quigley	
	Best practice employed in publications to reach traditionally less heard residents	Introduce corporate roll out of best practice	80% of corporate publications meet corporate guidelines	83% of corporate publications meet corporate guidelines	Georgina Hayward	
Manage communications throughout the Council so that good communications (adhering to standards) is part and parcel of everyday planning and delivery.	Introduce a reporting framework for communications, linked to the performance management system	Evaluate key communication mechanisms against reporting framework	Set ongoing target against framework		Georgina Hayward / Policy	

	Council always comments in relevant stories when approached by local media	0 'no comment' in local media	0 'no comment' in local media	0 'no comment' in local media	Georgina Hayward / relevant spokespeopl e
	Develop annual media plan agreed by SMT in line with corporate objectives	Annual media plan produced and updated by January each year.			Kelly Quigley
	Support organisational change post housing ballot				Georgina Hayward
	Support Growth programme through delivery of communications plan	Agree and deliver growth communication s plan			Georgina Hayward
Develop internal communication systems that provide staff and councillors with appropriate skills and information to act as informed and enthusiastic ambassadors for the organisation.	% increase in intranet usage as preferred source of information (staff survey) (17% in August 2006) Measure changed to useful in 2008 staff survey – 75%)	35% Awaiting results of staff survey 09	40%	40%	Georgina Hayward
	% of staff who feel well informed (staff survey) (59% in 2006) (63% in 2008/9)	Awaiting results of staff survey 09			Georgina Hayward
	Maintain, review and update Corporate Brief	Annual review of Corporate Brief and action plan developed where necessary – subject to resources available			Georgina Hayward

	Deliver regular Chief Executive message to staff	Review feedback and take action where necessary			Georgina Hayward
	Annual survey of member communication needs				Georgina Hayward
Residents and partners recognise and value the services delivered by Council.	Relevant officers & councillors trained to represent Council in news communications	All members of Cabinet and corporate managers receive media training once every two years			Georgina Hayward
	% of media plan delivered	80%	80%	80%	Georgina Hayward
	Public perception of Council overall as per the place survey				Georgina Hayward
Internal and external communications reflect and promote equality and diversity	All external publications reflect and promote diversity of age, gender, race, sexuality, disability, religion				
	Internal publications reflect and promote diversity in the workforce				



South Cambridgeshire District Council

South Cambridgeshire District Council

Community & Customer Services



SERVICE PLAN

Appendix B - Improvement Plan

2010/11 to 2012/13



IMPROVEMENT PLAN: Community and Customer Services: Policy and Performance Team (To be used to set out plans of the service to address inescapable requirements and service developments or improvements)

Relevant Council Aim: (A) We Are Committed To Being A Listening Council, Providing First Class Services Accessible To All

Relevant Council Approaches:

- (1) Listening to and engaging with our local community
- (2) Working with voluntary organisations, Parish Councils and Cambridgeshire County Council to improve services through partnership
- (3) Making South Cambridgeshire District Council more open and accessible
- (4) Achieving improved customer satisfaction with our services
- (5) Ensuring that the Council demonstrates value for money in the way it works

Service Objectives: (1) Support the development, achievement and review of the Council's strategic objectives through policy planning, corporate consultation, scrutiny, performance management and improvement

(2) Promote equality and diversity, targeting resources to those in greatest need

(3) Improve customer services to achieve excellence in all aspects of SCDC's relationships with its customers.

Improvement or Change Objective - PERFORMANCE	Actions	Supporting Information	Completion by Month	Responsible Officer(s)
1.2.1 Ensure that the authority has a fit-for- purpose, effective framework for managing performance. (A4, A5)	 Develop a consolidated Performance Management Framework Develop and distribute Performance Manual to all relevant Officers Establish regular meetings with CAAL Carry out relevant actions within the Performance Improvement Strategy as set out in the action plan 	Additional Resources Required: None Outputs: See actions Outcomes: SCDC manages performance in a timely and robust manner Risks: None significant Other services affected: All	Mar 2011 (all)	Richard May / Paul Knight / Ian Salter

IMPROVEMENT PLAN: Community and Customer Services: Policy and Performance Team (To be used to set out plans of the service to address inescapable requirements and service developments or improvements)				
1.2.2 Ensure that the authority is able to respond to national deadlines for the submission of performance information (A5).	 (1) Develop programme of monthly performance meetings, linked with Performance Improvement Group (PIG) (2) Develop database of all National Indicators and key local indicators, setting out responsible officers for audit purposes (linked to CorVu) (3) Develop and distribute a PI Manual for members 	Additional Resources Required: None Outputs: See actions Outcomes: National Indicator Set is embedded at SCDC Risks: Restriction on CorVu developmental capacity due to lack of ICT support Other services affected: All	(1) Apr 2010 (2) May 2010 (3) July 2010	Paul Knight / Ian Salter
1.2.3 Promote the effective use of performance information within service areas and ensure that current information produced is fit for purpose and relevant (A5)	 (1) Review template for integrated performance reports; (2) Review existing performance monitoring arrangements and performance measures for all service areas; (3) Carry out audit spot checks of 2009/10 performance indicators. 	Additional Resources Required: None Outputs: See actions Outcomes: SCDC monitors its performance effectively Risks: None significant Other services affected: All	(1) Jun 2010 (2) Jul 2010 (3) Jul 2010	Richard May / Paul Knight / Ian Salter (Internal Audit)

IMPROVEMENT PLAN: Community and Customer Services: Policy and Performance Team (To be used to set out plans of the service to address inescapable requirements and service developments or improvements)				
1.2.4 Respond to the national performance agenda and ensure that the authority is prepared for and responding to the Comprehensive Area Assessment (CAA) process (A1-A5)	 Develop CAA Improvement Plan in response to 2008-09 assessment Develop a CAA Framework for the Council Carry out corporate self- assessment for 2009-10 assessment covering all key lines of enquiry Develop programme of service area self assessments and case study evidence base for future year submissions. Annual Improvement Plan and self-assesment submitted as part of 2010-11 CAA 	Additional Resources Required: None Outputs: See actions Outcomes: The Council is self-aware of its good practice and areas for improvement and performs better in future inspections. Risks: Capacity in other services to support corporate exercises Other services affected: All	(1) Apr 2010 (2) Apr 2010 (3) JulApr 2010 (4) Jul 2010 (5) Mar 2011	Paul Howes / Richard May
1.2.5 Ensure that all service areas have regard to Value for Money (VFM) principles and undertake an assessment of their VFM performance (A5)	 Develop a corporate VFM self assessment template Carry out VFM self- assessments for all service areas to feed into CAA and Use of Resources self- asessments 	Additional Resources Required: None Outputs: See actions Outcomes: SCDC is able to demonstrate VFM in service delivery and plan future service delivery having regard to a reliable VGM evidence base. Risks: Capacity in other services to support corporate self-assessments Other services affected: All	(1) Apr 2010 (2) Jul 2010	Richard May / Paul Knight

IMPROVEMENT PLAN: Community and Customer Services: Policy and Performance Team (To be used to set out plans of the service to address inescapable requirements and service developments or improvements)				
1.2.6 Facilitate the further development of CorVu into a fit for purpose, comprehensive performance monitoring and improvement tool (A5)	Develop a post-implementation action plan to maximise the effectiveness of the system.	Additional Resources Required: None Outputs: See actions Outcomes: The Council achieves maximum value from its software which is used as a tool for continuous improvement in performance. Risks: Capacity in ICT to provide technical system support following restructure Other services affected: All	July 10	Paul Knight / Ian Salter
1.2.7 Ensure that all service areas are comparing their performance with comparable organisations to determine both relative performance and value for money (A5)	 Review existing benchmarking groups to ensure that they are relevant and fit for purpose Investigate possible new benchmarking groups relating to specific service areas to increase the quality and validity of comparisons 	Additional Resources Required: None Outputs: See actions Outcomes: SCDC maintains an overview of how it is performing against local, regional and national benchmarking standards through a central resource overseen by the policy and performance team. Risks: None significant Other services affected: All	(1) May 2010 (2) May 2010	Richard May / Paul Knight / Ian Salter

IMPROVEMENT PLAN: Community and Customer Services: Policy and Performance Team (To be used to set out plans of the service to address inescapable requirements and service developments or improvements)				
Improvement or Change Objective - POLICY	Actions	Supporting Information	Completion by Month	Responsible Officer(s)
1.3.1 Ensure that the Council has a fit for purpose Corporate Plan outlining its priorities for 2010-2011. (A1-A5)	 Agree the 2010-11 Corporate Plan Monitor Performance against Corporate Plan priorities on an on-going basis 	Additional Resources Required: None Outputs: See actions Outcomes: As per objective. Risks: None significant Other services affected: All	Apr 2010	Paul Howes / Richard May
1.3.2 Ensure the authority is aware of the consequences of, and able to respond to changes in, local, sub-regional and national policy. (A4-A5)	 Develop a horizon-scanning function Develop new policy framework Review all Council policies and strategies to ensure they are fit for purpose, relevant and up-to- date 	Additional Resources Required: None Outputs: See actions Outcomes: As per objective. Risks: None significant Other services affected: All	(1) Apr 2010 (2) May 2010 (3) Jun 2010	Richard May / Paul Knight

IMPROVEMENT PLAN: Community and Customer Services: Policy and Performance Team (To be used to set out plans of the service to address inescapable requirements and service developments or improvements)				
Improvement or Change Objective - POLICY	Actions	Supporting Information	Completion by Month	Responsible Officer(s)
1.3.3 Ensure a comprehensive and consistent approach to service planning across the authority (A4-A5)	 Develop updated service plan template Roll out updated template to whole authority, including appropriate publicity, to be used to draft 2011-14 service plans 	Additional Resources Required: None Outputs: See actions Outcomes: Service plans provide a consistent means of identifying service priorities and how they link to organisational objectives. Risks: None significant Other services affected: All	(1) May 2010 (2) Sept 2010	Paul Howes / Richard May
1.3.4 Improve services through the completion of a programme of service reviews (A3-A5)	 Develop programme of future service reviews – link with VFM action (1.2.5 above) Review and refresh corporate Project Management methodology; Carry out structured training programme on refreshed Project Management methodology 	Additional Resources Required: None Outputs: See actions Outcomes: As per objectives Risks: None significant at this stage Other services affected: All	(1) Sep 2010 (2) Sep 2010 (3) Mar 2011	Richard May / Paul Knight

IMPROVEMENT PLAN: Community and Customer Services: Policy and Performance Team (To be used to set out plans of the service to address inescapable requirements and service developments or improvements)				
Improvement or Change Objective - CONSULTATIONS	Actions	Supporting Information	Completion by Month	Responsible Officer(s)
1.4.1 Ensure the authority has a fit-for- purpose strategy outlining a corporate approach to consultations (A1, A4)	 Develop consultation strategy Develop consultation toolkit Develop consultation database, allowing interactive record of all consultation activity occurring within the authority to be kept and publicised Develop corporate stakeholders' list 	Additional Resources Required: None Outputs: See actions and objective Outcomes: SCDC uses timely and up-to-date consultation results to assess its current and develop future service improvements. Risks: None significant Other services affected: All	(1) July 2010 (2) July 2010 (3) Sept 2010 (4) Sept 2010	Richard May / Paul Knight
1.4.2 Establish a representative group across the authority to co-ordinate and centralise the Council's approach to consultation (A1, A4)	 Set up corporate consultations working group to ensure corporate ownership of consultation activity Appoint consultation 'champions' in each service area 	Additional Resources Required: None Outputs: See actions and objective Outcomes: SCDC uses timely and up-to-date consultation results to assess its current and develop future service improvements. Risks: Lack of engagement from service areas Other services affected: All	(1) July 2010 (2) July 2010	Richard May / Paul Knight
1.4.3 Investigate the use of Citizens' Panels as a key means of carrying out consultation with the public (A1, A4)	Carry out a review of the costs and benefits of a citizens' panel, to inform a decision on whether the authority should progress in setting one up	Additional Resources Required: None Outputs: See actions and objective Outcomes: SCDC uses timely and up-to-date consultation results to assess its current and develop future service improvements. Risks: Lack of engagement from service areas Other services affected: All	Sept 2010	Richard May / Paul Knight

IMPROVEMENT PLAN: Community and Customer Services: Policy and Performance Team (To be used to set out plans of the service to address inescapable requirements and service developments or improvements)				
Improvement or Change Objective – COMMUNITY INTELLIGENCE	Actions	Supporting Information	Completion by Month	Responsible Officer(s)
1.5.1 Promote the effective use of community intelligence within the authority to ensure that current information produced is fit for purpose, relevant and reduces potential duplication (A5)	Carry out a review of existing community intelligence arrangements for all service areas	Additional Resources Required: None Outputs: See actions Outcomes: More effective and informed policy development and service planning across the organisation. Risks: None significant Other services affected: All	July 2010	Richard May / Paul Knight
1.5.2 Provide the authority with a dedicated service covering all aspects of community intelligence data (A5)	 Set up a dedicated e-mail address for community intelligence enquiries Develop 'self-help' pages on Insite covering all available data sources relating to the authority Compile register of advice given to service areas and external agencies / individuals 	Additional Resources Required: None Outputs: See actions Outcomes: More effective and informed policy development and service planning across the organisation. Risks: None significant Other services affected: All	(1) May 2010 (2) Sep 2010 (3) Ongoing	Richard May / Paul Knight
1.5.3 Maximise the effectiveness and value of GIS to Community and Customer Services and the authority as a whole (A5)	Work with colleagues in Corporate Services to put in place a corporate GIS action plan for 2011-12	Additional Resources Required: None Outputs: See actions Outcomes: More effective use of the GIS resource as a key component of the Council's community intelligence resource. Risks: None significant Other services affected: All	Mar 2011	Richard May / Paul Grainger

IMPROVEMENT PLAN: Community and Customer Services: Policy and Performance Team (To be used to set out plans of the service to address inescapable requirements and service developments or improvements)				
Improvement or Change Objective – COMMUNITY INTELLIGENCE	Actions	Supporting Information	Completion by Month	Responsible Officer(s)
1.5.4 Ensure that community intelligence work is coordinated throughout the district, maximising economies of scale and reducing duplication of effort (A2, A5)	Investigate development of an intelligence-sharing protocol/understanding with the county council and other key LAA/LSP and other external partners	Additional Resources Required: None Outputs: See actions Outcomes: More efficient and effective and informed policy development and service planning across the organisation and its key partners. Risks: None significant Other services affected: All	Mar 2011	Richard May / Gemma Barron
1.5.5 Ensure that the authority has access to the most up-to-date, relevant and useful information available (A1-A5)	 Produce South Cambridgeshire Area Profile Produce a State of the District report as the basis for service planning for the following year Produce Ward profiles for all wards of the district 	Additional Resources Required: None Outputs: See actions Outcomes: More effective and informed policy development and service planning across the organisation. Risks: None significant Other services affected: All	(1) Apr 2010 (2) May 2010 (3) Mar 2011	Richard May / Paul Knight

Improvement or Change Objective – CUSTOMER SERVICES / FEEDBACK	Actions	Supporting Information	Completion by Month	Responsible Officer(s)
1.6.1 Ensure that the authority has up-to- date and fit for purpose feedback procedures in all areas (A4)	Review the Compliments, Comments and Complaints Strategy after one year's operation of revised strategy	Additional Resources Required: None Outputs: See actions Outcomes: Relevant procedures enable feedback to drive 'you said, we did' culture of performance improvement Risks: None significant Other services affected: All	Mar 11	Richard May / Customer Services Co- ordinator
1.6.2 Ensure that the authority has access to the most up to date, relevant and useful reports available (A4)	Review current reporting mechanisms and timescales in respect of Portfolio Holder, SMT, EMT and Service First groups.	Additional Resources Required: None Outputs: See actions Outcomes: Future improvements have a firm evidence base in accurate, timely and relevant information Risks: None significant Other services affected: All	Oct 10	Richard May / Customer Services Co- ordinator
1.6.3 The authority achieves corporate Customer Service Excellence (CSE) accreditation (A4 and Council Action 1)	Achieve accreditation for the whole authority through the work of the CSE Project Group and associated action plan	Additional Resources Required: None Outputs: See actions Outcomes: SCDC demonstrates customer service excellence and uses this as a platform for further improvements Risks: The project will have its own risk log Other services affected: All	Mar 2011	Richard May / Customer Services Co- ordinator

IMPROVEMENT PLAN: Community and Customer Services: Policy and Performance Team (To be used to set out plans of the service to address inescapable requirements and service developments or improvements)				
Improvement or Change Objective – CUSTOMER SERVICES / FEEDBACK	Actions	Supporting Information	Completion by Month	Responsible Officer(s)
1.6.4 Review the Contact Centre contract as a basis for strategic decisions regarding future service arrangements following the expiry of the present contract in December 2012. (A2, A4, A5)	Outputs of review project reported to Cabinet with firm recommendations for future service provision.	Additional Resources Required: None Outputs: See actions Outcomes: The Council moves towards the contract expiry date with clear objectives for the optimum way forward, supported by a robust business case provided by the review project. Risks: The project will have its own risk log Other services affected: All	Mar 2011	Richard May / Paul Knight

IMPROVEMENT PLAN: Community and Customer Services: Policy and Performance Team (To be used to set out plans of the service to address inescapable requirements and service developments or improvements)				
Improvement or Change Objective – SCRUTINY AND OVERVIEW	Actions	Supporting Information	Completion by Month	Responsible Officer(s)
1.7.1 Scrutiny and Overview Committee exercises increased powers and duties effectively, arising from the Local Government and Public Involvement in Health Act 2008 and Police & Justice Act 2007 (A2)	Scrutinise Crime and Disorder Reduction Partnership (CDRP) and allow CDRP challenge to SCDC performance in respect of crime and disorder issues at least once per year.	Additional Resources Required: None Outputs: See actions Outcomes: The Council works more effectively in partnership to reduce crime and the fear of crime Risks: Failure to scrutinise constructively Other services affected: Potentially all	Mar 2011	Richard May / Jackie Sayers / Phil Aldis

	and Customer Services: Policy and Per o address inescapable requirements and serv)	
Improvement or Change Objective – EQUALITIES AND DIVERSITY	Actions	Supporting Information	Completion by Month	Responsible Officer(s)
1.8.1 The Council achieves compliance with the equalities legislative framework (A5)	Carry out necessary review, development and implementation of the Council's various equality schemes. 1. Comprehensive Equalities Policy 2009-12 2. Disability Equality Scheme 2009-12 3. Gender Equality Scheme 2010-13 4. Race Equality Scheme 2008-11 5. Gypsy and Traveller Community Strategy 2009-12	Additional Resources Required: potential costs in further work commissioned from consultant; potential future costs in implementing the schemes. Outputs: Required equality schemes Outcomes: Legal Compliance and improved equality outcomes. Risks: Risk of challenge before compliance achieved. Other services affected: all services will be affected	March 2011, but individual target dates in Equalities Implementation Action Plan	Richard May / Paul Williams

IMPROVEMENT PLAN: Community and Customer Services: Policy and Performance Team (To be used to set out plans of the service to address inescapable requirements and service developments or improvements)				
Improvement or Change Objective – EQUALITIES AND DIVERSITY	Actions	Supporting Information	Completion by Month	Responsible Officer(s)
1.8.2 Draw up and implement a programme of Equality Impact Assessments (EQIA) (A3)	 2010/11 will focus on low risk EQIAs. Additionally, all new and revised policies and services will be impact assessed as a matter of course. Any report presented to Cabinet or Council without an EQIA will not be considered. 1. Equalities Project Officer to continue to support EQIAs 2. Provide additional capacity for EQIAs through training staff. 3. Support programme of EQIAs. 4. Develop arrangements for consultation support for EQIAs 5. Develop and circulate standard Council monitoring form 	Additional Resources Required: Equalities Impact Assistant Outputs: Completed EQIAS Outcomes: improved equalities outcomes; reach "Achieving" level of equality framework Risks: Services cannot allocate capacity to carry out assessments. Failure to resource EQIA process following expiry of Equalities Project Officer fixed term Other services affected: all	March 2011	Richard May / Paul Williams
1.8.3 Reach "Achieving" Level of Equality Framework (A3, A4)	 Finalise and publish the self- assessment Further work to improve understanding of equality profile/mapping of the district. Working with partners, maintain progress with the Equality Consultative Forum 	Additional Resources Required: none Outputs: See actions Outcomes: SCDC is recognised as achieving good practice in respect of equalities and diversity. Risks: None significant at this stage Other services affected: all	Sept 2010	Richard May / Paul Williams

IMPROVEMENT PLAN: Community and Customer Services: Policy and Performance Team (To be used to set out plans of the service to address inescapable requirements and service developments or improvements)				
Improvement or Change Objective – EQUALITIES AND DIVERSITY	Actions	Supporting Information	Completion by Month	Responsible Officer(s)
1.8.4 Improve Council capacity and structures for equalities (A3, A4)	 Investigate Member engagement methods for equality and diversity issues. Develop equalities communication toolkit to provide corporate guidance Develop and implement an equalities training and development plan 	Additional Resources Required: None Outputs: See actions Outcomes: improved understanding and capacity for equality and diversity within the Council Risks: Lack of staff and member engagement in these initiatives Other services affected: all	1. Sep 10 2. Jul 10 3. Mar 11	Richard May / Paul Williams
1.8.5 Council improves its score and ranking in the Stonewall Equality Index (47 in 2009-10) to demonstrate continuous improvement in its work to ensure equal opportunity and access for LGBT people, as an employer and service provider. (A3, A4)	To be identified following outcome of index result in Jan 2010 and consultation with Stonewall representative.	Additional Resources Required: None Outputs: See actions Outcomes: SCDC provides improved services to LGBT people, as an employer and service provider. Risks: Capacity within team and organisation due to pressure of other priorities. Other services affected: all	ТВА	Richard May / Paul Williams

IMPROVEMENT PLAN: Community and Customer Services: Communications Team (To be used to set out plans of the service to address inescapable requirements and service developments or improvements)				
Improvement or Change Objective – COMMUNICATIONS	Actions	Supporting Information	Completion by Month	Responsible Officer(s)
Explore potential efficiencies through shared services.	Liaise with LAA partners on potential for shared services in printing, magazine distribution and content and web services	LAA partners asked to explore opportunities for shared services wherever possible.		Georgina Hayward
Achieve consistent communications through closer working of corporate communications, website and graphics	Liaise with service managers about improved processes for sharing information between corporate communications, website and graphics	Agree common protocol for key messages, website priorities and branding queries.		Georgina Hayward
Residents and partners recognise and value the services delivered by Council.	Exploit opportunities offered by social media through reviewing existing mechanisms, and developing and implementing and e- communications strategy.	Awaiting corporate access to social media (IT resolving)		Georgina Hayward